
LABOUR FORCE SURVEY LEBANON 2022





International Labour Organization

METHODOLOGY

Labour Force Survey 2022

Conducted by the Central Administration of Statistics (CAS) in January 2022 Funded and technically supported by the International Labour Organization (ILO), the Regional Office of Arab States (ROAS)

First national telephone survey ever conducted in Lebanon CAPI model for data collection;
 Tablets used by interviewers to record answers.

SAMPLE

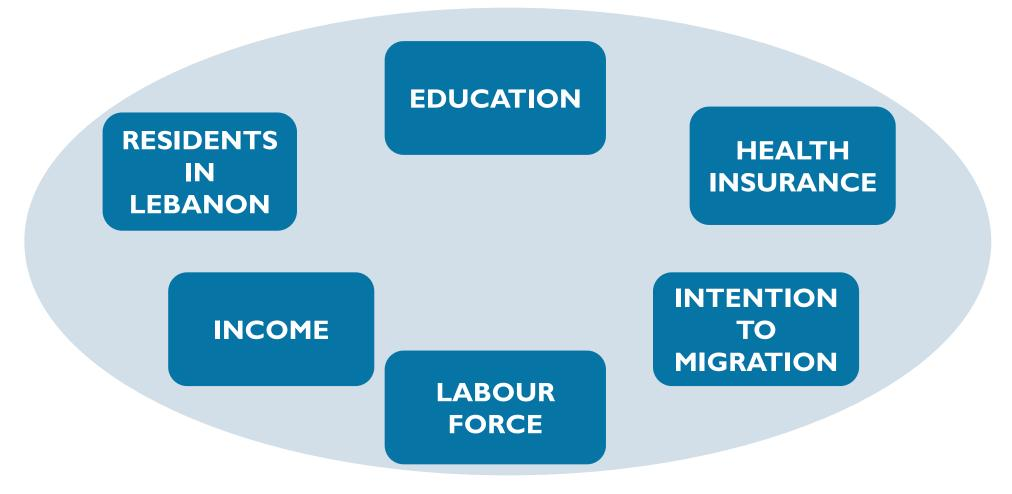
• Covered households with phone numbers from the 4th Quarter of LFHLCS 2018-2019

•TOTAL SAMPLE SIZE: 9,459 households

•COMPLETED SAMPLE SIZE: 5,444 households



KEY INDICATORS



RESIDENTS IN LEBANON



RESIDENT POPULATION BY GOVERNORATES

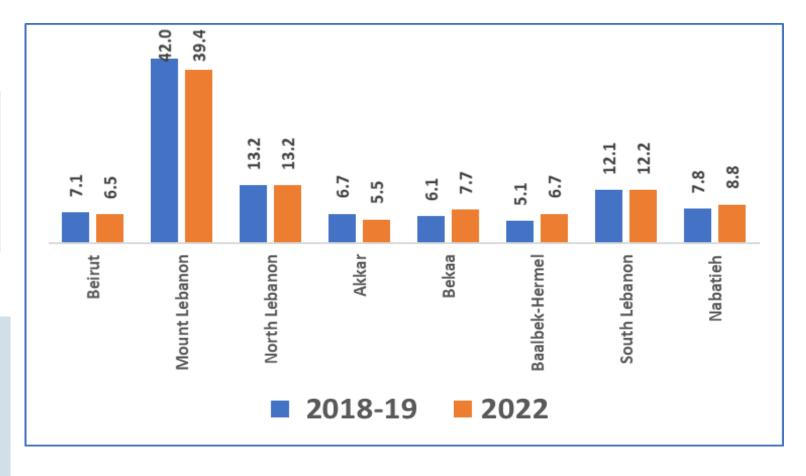
The resident population of Lebanon in 2022:

- A similar distribution by governorates to that of the 2018-19
- A small decline in the shares of Mount Lebanon, Beirut and Akkar in favor of other governorates.

•Mount Lebanon is the largest governorate hosting around 39.4% of residents

•The smallest governorate : Akkar with 5.5% of residents

•The capital **Beirut** hosts **6.5%** of residents



In 2018-19:

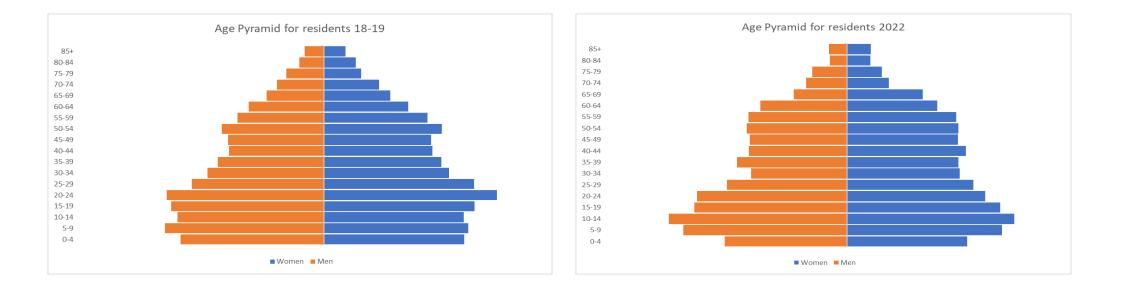
- 0-14 years= 24.1%
- 65 years and above= 11%

Age dependency ratio =53.9%

In 2022:

- 0-14 years= 25.4%
- 65 years and above= 10.2%

Age dependency ratio =55.4%



NATIONALITY AND SEX

2018-2019

2022

Lebanese residents: 80% Non-Lebanese residents: 20%

• Lebanese head of households represent 85% of households

• 18% of households headed by women and 82% by men

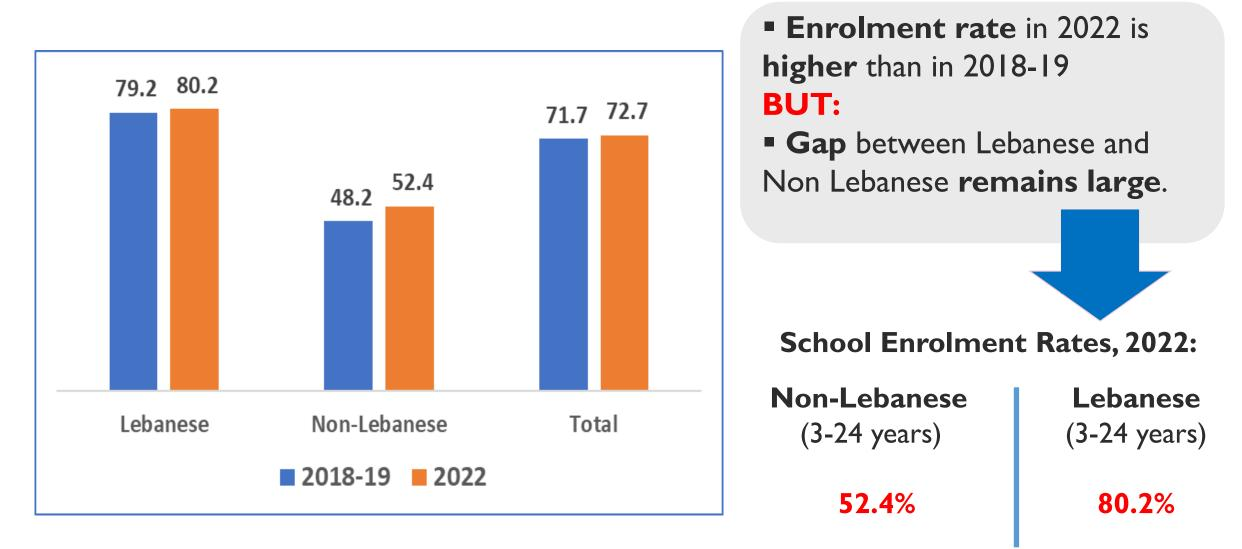
• Lebanese head of households represent 84.4% of households

• 16% of households headed by women and 84% by men



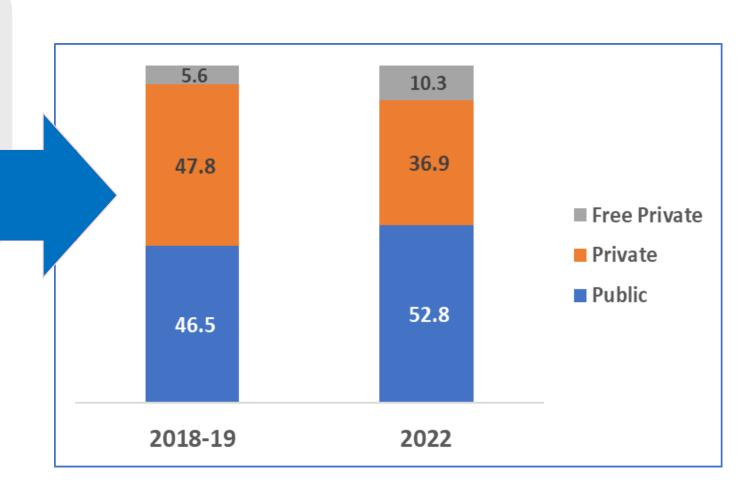


ENROLMENT RATES (3-24 YEARS)



STUDENTS (3-24 YEARS) ACCORDING TO TYPE OF EDUCATIONAL INSTITUTION

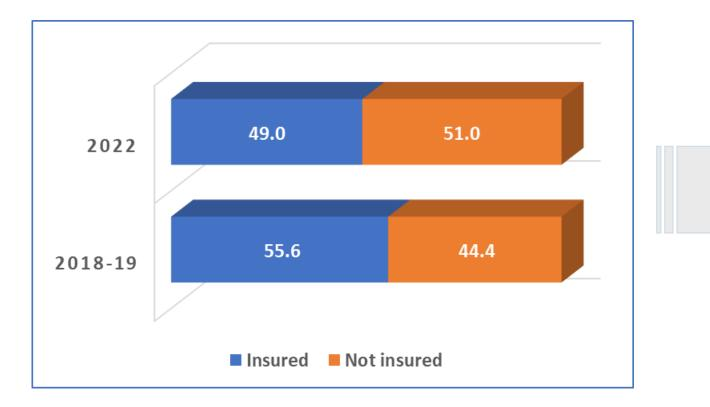
In 2022, the share of **Private** educational institutions declined from 47.8 % to 36.9% in favor of the Public and Free-Private educational institutions



Health insurance



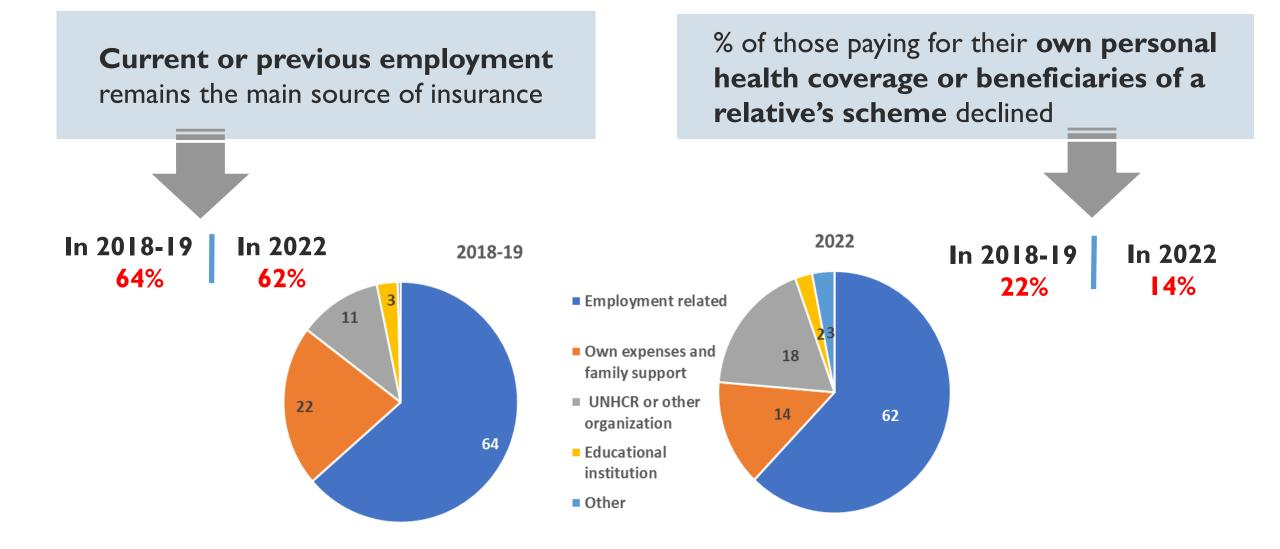
BENEFITING FROM HEALTH INSURANCE



Unfortunately, for the first time in 10 years:

% of residents benefiting from any type of health insurance fell to less than the half (49%) in 2022.

SOURCE OF HEALTH INSURANCE



LABOUR FORCE



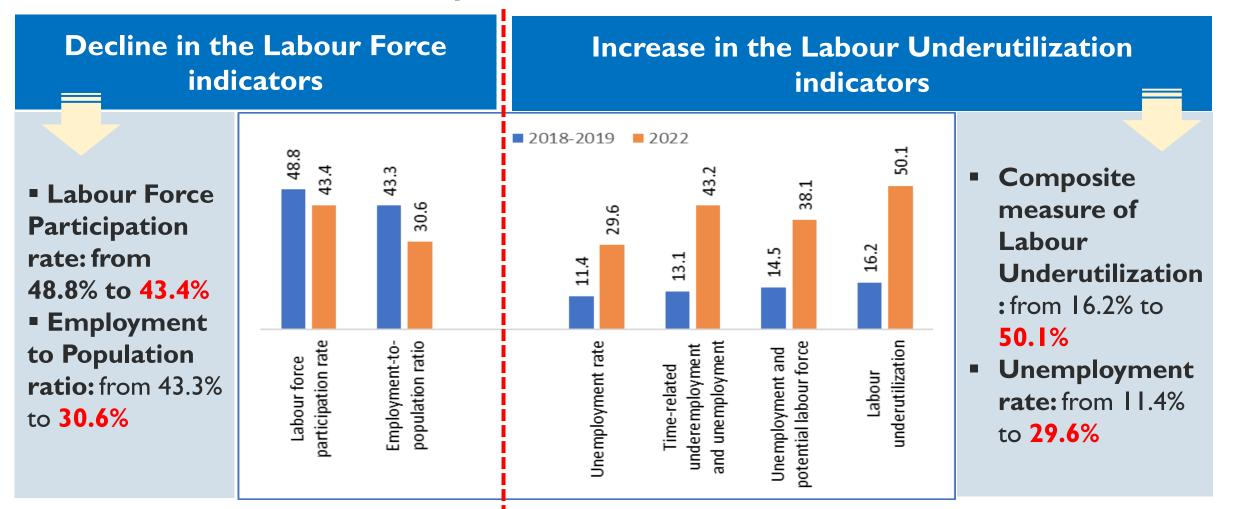




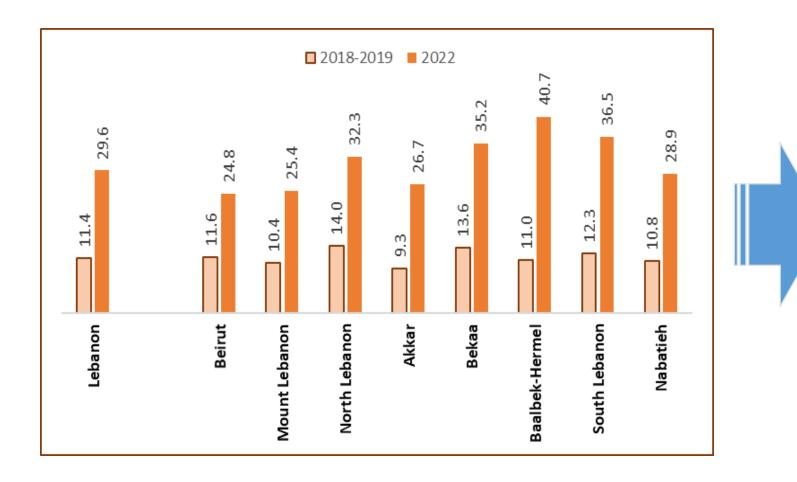


MAIN LABOUR INDICATORS

Compared to 2018-19, in 2022:

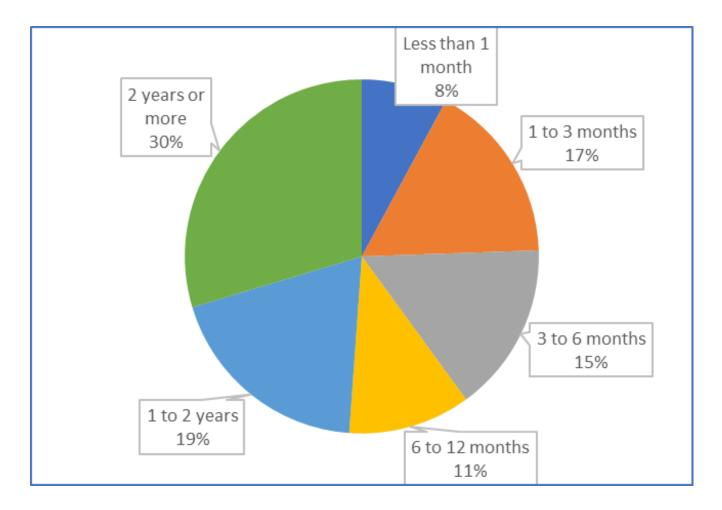


UNEMPLOYMENT RATE BY GOVERNORATES



- Unemployment rate
 increased in all
 governorates with no
 exception
- Baalbek-Hermel registered the largest increase: from 11% to 40.7%
- Followed by South
 Lebanon: from 12.3%
 to 36.5%
- Then Bekaa: from
 13.6% to 35.2%

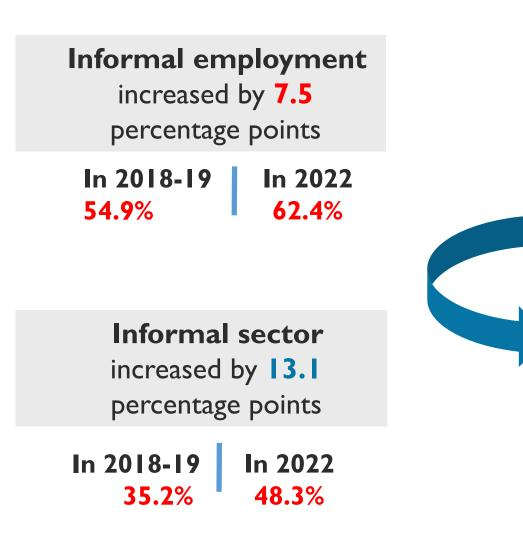
DURATION OF SEARCH FOR EMPLOYMENT



In 2022, nearly half of the unemployed are in Long-Term Unemployment

> 30% have been seeking employment for two years or more;
> 19 % have been seeking employment for 1 to 2 years.

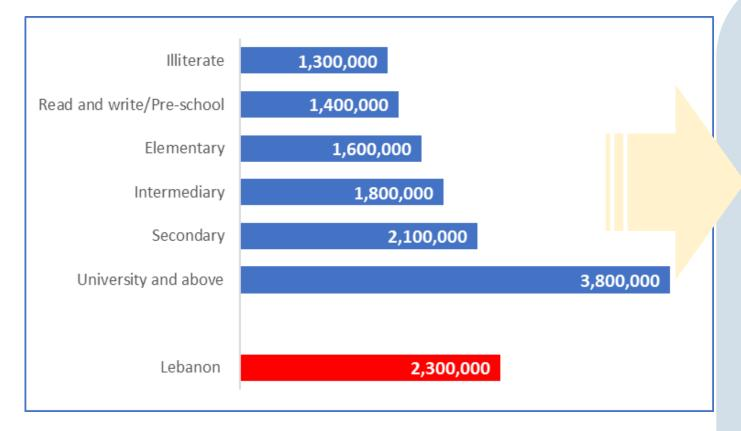
INFORMAL EMPLOYMENT



Production units	2018-2019 (%)			
	Informal jobs	Formal jobs	Total	
Informal sector	35.I	0.0	35.2	
Outside informal sector	19.8	45.0	64.8	
Total	54.9	45.I	100.0	

Production units	2022 (%)		
	Informal jobs	Formal jobs	Total
Informal sector	45.8	2.5	48.3
Formal sector	15.2	35.I	50.3
Households	1.4	0.0	1.4
Total	62.4	37.6	100.0

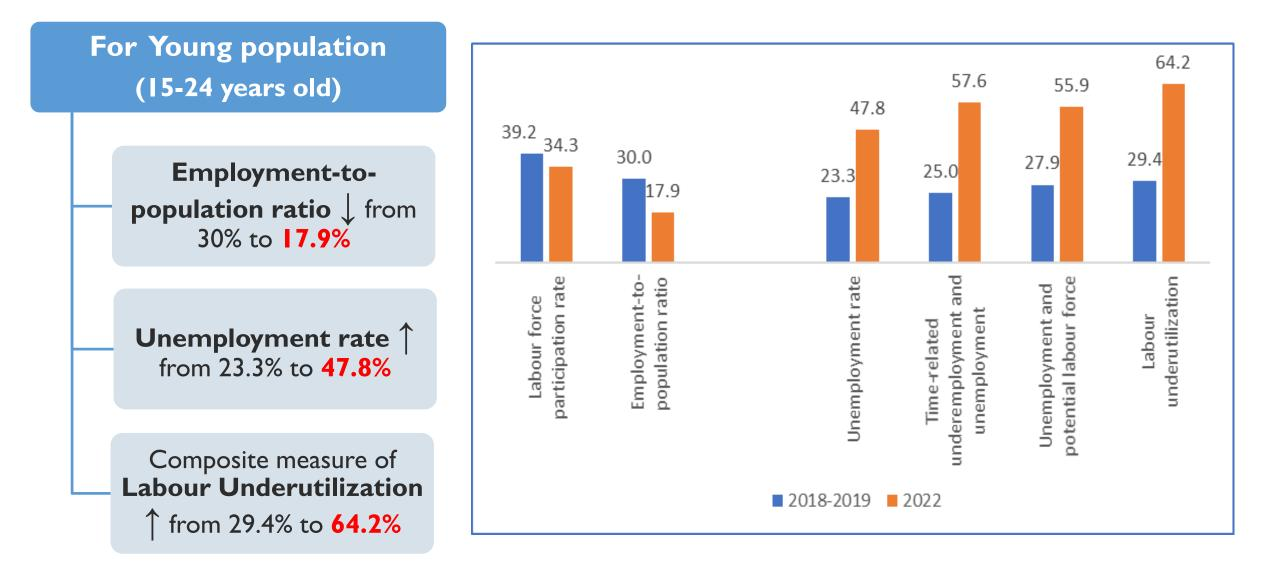
AVERAGE MONTHLY EARNINGS OF EMPLOYEES IN LBP




Despite a **Total Inflation** of **562%** from December 2018 to October 2021 (Source: CPI, CAS):

Average monthly earnings of employees in 2022: 2,300,000 LBP compared to around 1,200,000 LBP in 2018-19 ■ Average ↑ by level of education Average ranges between 1,300,000 LBP for illiterate and 3,800,000 LBP for University and above

YOUTH (15-24 YEARS)



Household Income



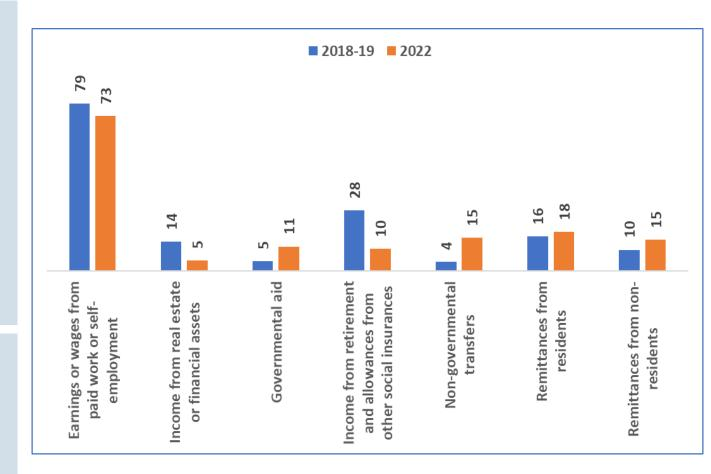
SOURCE OF INCOME

Work remains the main source of income;

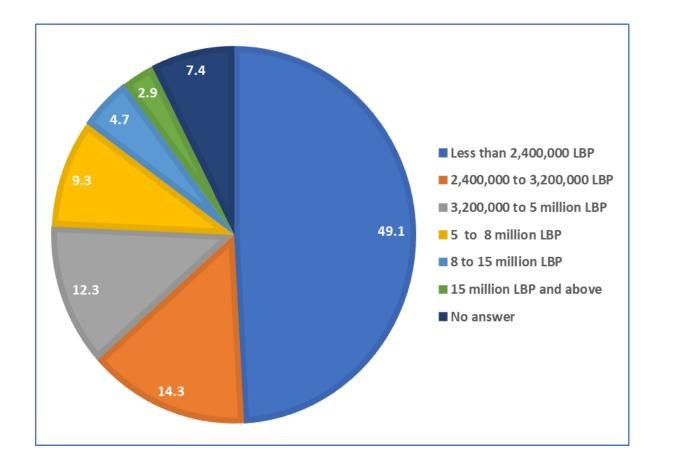
BUT:

Change in the share of other sources of income between 2019 and 2022 Income from real estate or financial assets ↓ from 14 to 5 % of households
 Income from retirement and allowances from other social insurances ↓ from 28 to 10 % of households

- Governmental aid ↑ from 5 to 11%
- Transfers from people outside Lebanon ↑ from 10 to 15 %



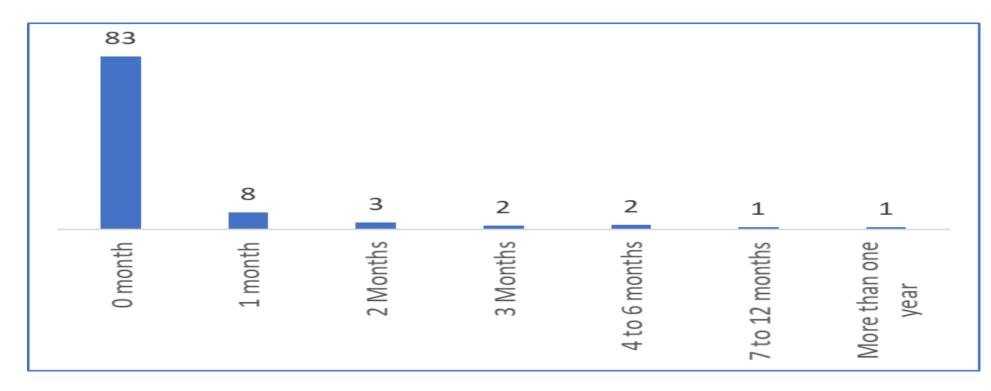
HOUSEHOLD INCOME FROM ALL SOURCES DURING THE MONTH PRECEDING THE SURVEY, LEBANON 2022



 Nearly half of the households earned less than 2,400,000
 LBP from all sources during the month preceding the survey

- including 8% who didn't receive any income.
- Only 2.9% of households earned 15 millions LBP and above.

NUMBER OF MONTHS POSSIBLE TO CONTINUE WITHOUT ANY INCOME, LEBANON 2022



• 83 % of households in Lebanon cannot live without any income even for one month;

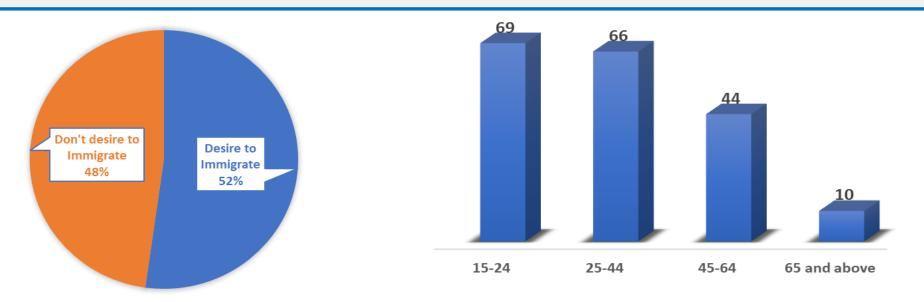
• Very few of them can survive for a long period of time without income.



Intention to migration

INTENTION TO MIGRATION

- More than half of residents 15 years and above desire to immigrate
- Nearly 69% of youth and 66% of residents aged 25-44 years old desire to immigrate
- 7% of those who desire to immigrate started the procedure of immigration → the majority of them declared that the reason is the current economic situation in Lebanon



THANK YOU FOR YOUR ATTENTION

Website: www.cas.gov.lb

Phone/ fax : +961 5 462 880