# **CHAPTER 10 – EDUCATION**

This chapter deals with school, technical and university education. It also displays the number of students and manpower of these establishments.

There are 2 788 schools having 911 314 students and 87 459 teachers. Moreover, there are 362 technical schools having 35 090 students, 447 administrators and 6 595 teachers. Finally, there are 38 universities having 146 961 students, 4 557 administrators and 13 770 professors (Centre of Research and Teaching Development, 2006).

### 1 School education

School education is divided among pore-school, elementary, intermediate and secondary. It may also be public, semi free and private.

#### 1.1 Schools

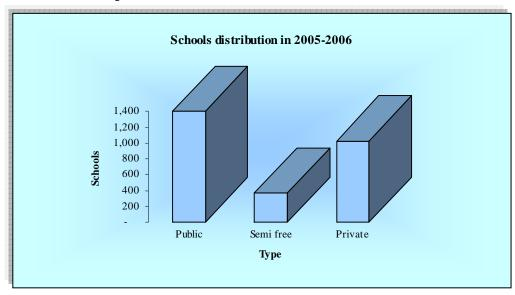
There are 2 788 schools for the school year 2005-2006.

Table number 27 – Schools in 2005-2006

School	Public	Semi free	Private	Total
Pre-school	47	4	20	71
Primary	309	360	102	771
Elementary	800	0	453	1,253
Secondary	243	0	450	693
Total	1,399	364	1,025	2,788

Source: Center of Research and Teaching Development (2006)

Graph number 62 – Schools distribution in 2005-2006



Source: Center of Research and Teaching Development (2006)

#### 1.2 Students

There are 911 314 students for 2005-2006.

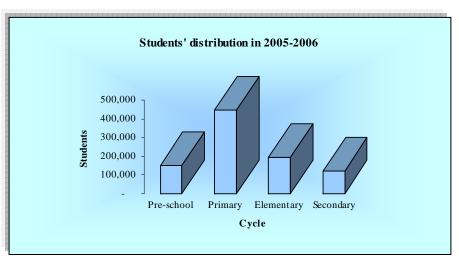
Central Administration for Statistics – Statistical Yearbook 2006 – p. 1

Table number 28 – Students' distribution in 2005-2006

Students	Public	Semi free	Private	Total
Pre-school	32,063	22,315	93,970	148,348
Primary	147,279	92,939	207,375	447,593
Elementary	81,203	0	113,032	194,235
Secondary	64,106	0	57,032	121,138
Total	324,651	115,254	471,409	911,314

Source: Center of Research and Teaching Development (2006)

Graph number 63 - Students' distribution in 2005-2006



Source: Center of Research and Teaching Development (2006)

### 1.3 Teachers

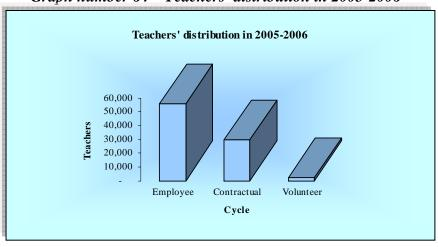
There are 87 459 teachers for 2005-2006.

Table number 29 – Teachers' distribution in 2005-2006

Employee 28,348 4,668 23,017   Contractual 11,135 1,326 16,984   Volunteer 1,067 208 706	56,033
, , , , , , , , , , , , , , , , , , , ,	30,033
<b>Volunteer</b> 1.067 208 706	29,445
7 514110001	1,981
Total 40,550 6,202 40,707	87,459

Source: Center of Research and Teaching Development (2006)

Graph number 64 - Teachers' distribution in 2005-2006



Source: Center of Research and Teaching Development (2006)

## 2 Technical education

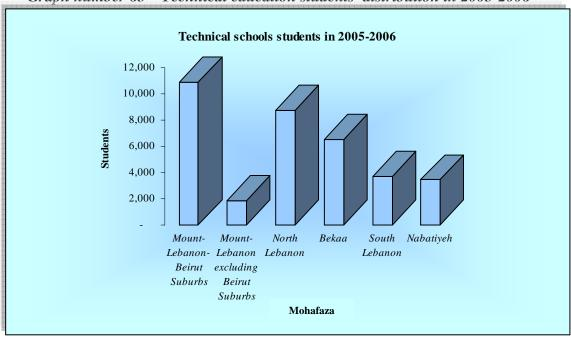
There are 15 090 studying in technical education institutes in order to have official diplomas.

Table number 30 – Technical education distribution in 2005-2006

Mohafaza	Schools	Students	Administrators	Teachers
Beirut	57	0	69	840
Mount-Lebanon-Beirut Suburbs	130	10,891	166	2,579
Mount-Lebanon excluding Beirut Suburbs	38	1,839	44	580
North Lebanon	73	8,741	87	1,588
Bekaa	21	6,514	30	324
South Lebanon	32	3,675	40	590
Nabatiyeh	11	3,430	11	94
Total	362	35,090	447	6,595

Source: Center of Research and Teaching Development (2006)

Graph number 65 – Technical education students' distribution in 2005-2006



Source: Center of Research and Teaching Development (2006)

# 3 University education

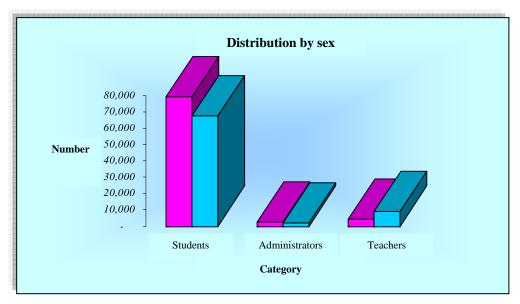
There are 38 universities in Lebanon having 146 961 students, 4 557 administrators and 13 770 professors (Centre of Research and Teaching Development, 2006).

Table number 31 – University education distribution by sex in 2005-2006

2 000 00 10001100 01 0 2				
	Students	Administrators	Teachers	
Females	79,256	2,360	4,473	
Males	67,705	2,197	9,297	
Total	146,961	4,557	13,770	
% Males to females	85.4	93.1	207.8	

Source: Center of Research and Teaching Development (2006)

Graph number 66 - University education by sex in 2005-2006



Source: Center of Research and Teaching Development (2006)